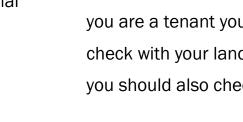
Pop-up Car **Parks**

Could this be an opportunity for you?

Pop-up' car parks can be in use for up to 56 days a year. A pop-up car park is a car park that is temporary. Usually a flat, accessible field without facilities.



You can operate a small car park for 28 days of the year, if you do not physically change the field, without planning permission. For 2021 this has been temporarily extended to 56 days. This means that you could not put in additional



hard standing, permanent ticket machines, permanent signage or a toilet block, you would have to put temporary facilities in your field that are removed after 56 days.




You do not need a license for a temporary car park. If you are a tenant you should check with your landlord and you should also check it is

allowed within any stewardship agreement you have.

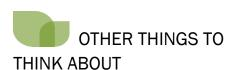


You need a flat, accessible area with safe access. If your car park isn't near any public toilets it may be useful to provide temporary portable toilets, and you will need to provide a litter collection point and keep the field clean.





"There may be very little work involved if you use an honesty box system"



You need to risk assess your site. The site needs good access, ideally not down a single file lane as you want cars to be able to arrive and leave in safety. Think about your neighbours, will they overlook it, will your car park create traffic when open, or lead to people driving there and parking on the road when it's not open? You may be able to operate a one-way systemin one gate and out of another. Access should still be available safely for people leaving their cars on foot and returning on foot later.

THE FARMING LIFE CENTRE



PAYMENT

For pop-up car parks a secure honesty box will work, although sadly not everyone is honest! A person on the gate at peak times (depending on where you are, but this is usually 10am - 12noon) collecting the money can help. You can charge between £3 and £5 for the day per car.



Insurance can usually be provided by the insurer who insures your land for public liability. There is usually an additional charge for this.

You may not open a car park on common land, a SSSI, adjacent to a listed building or on a scheduled ancient scheduled monument.

Please check with the National Park Authority,

regarding any designated sites such as these. Mudfields may get muddy if wet. You may need to hire mud mats from an events management company or similar. You may need to close the car park if it is very wet. You need to make sure emergency vehicles can pass the site and enter it if required, safely.



You need to make sure you have temporary signs from the road and it is clear when it is open to avoid people continuing to park outside your 56 days. It is also helpful to have signs in the car park to advise people of the rules such as no overnight stays, no littering, no fires/barbeques and for some places pointing them to the nearest footpaths to popular walks, village, pub etc. to avoid them taking short cuts over your land. Please check with your local highway authority regarding safe use of signs in the highway.



WORK COMMITMENT

There may be very little work involved if you use an honesty box system. In busy areas you may like to man the site to ensure that everyone who parks pays.



This guidance is based on information available on the Peak District National Park Website. For further information on restrictions for Peak Park based land owners visit: https://www.peakdistrict.gov.uk/learning-about/news/current-news/coronavirus-covid-19-update

